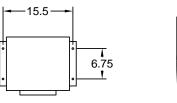
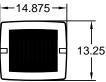
Date:



Job:

Mark:





Model: SP-A390

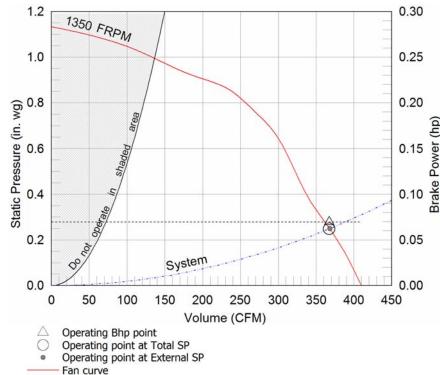
Ceiling Exhaust Fan

Standard Construction Features:

- Corrosion resistant galvanized steel scroll and housing - Sound absorbing insulation - White designer non-yellowing grille - Rectangular outlet duct collar with integral spring loaded backdraft damper - Double inlet forward curved wheel -Plug type disconnect - Adjustable mounting brackets - Field rotatable discharge

Selected Options & Accessories:

Motor with Thermal Overload Motor with CSA Approval Motor with 40 Degree C Ambient Temperature Motor rated for continuous use UL/cUL 507 Listed - Electric Fan Designer Grille Polypropylene Wheel Material



⁻⁻⁻⁻⁻⁻ System curve

----- Brake horsepower curve

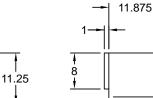
Notes:

All dimensions shown are in units of in. *FLA is approximate and will vary slightly with the motor. LwA - A weighted sound power level, based on ANSI S1.4 dBA - A weighted sound pressure level, based on 11.5 dB attenuation per Octave band at 5 ft Sones - calculated using AMCA 301 at 5 ft AMCA certified ratings seal applies to sone ratings only.

Wattage is shown at free air.

Wattage is approximate and may vary between motors.





Dimensional		
Quantity	1	
Weight w/o Acc's (lb)	20	
Weight w/ Acc's (lb)	20	

14

Do reformer our o	-	
Performance		
Requested Volume (CFM)	368	
Actual Volume (CFM)	367	
External SP (in. wg)	0.25	
Total SP (in. wg)	0.249	
Fan RPM	1350	
Amps (A)	1.34	
Elevation (ft)	1,106	
Airstream Temp.(F)	70	
Air Density (lb/ft3)	0.072	
Sones	4.5	

Motor	
Motor Mounted	Yes
Input Watts (W)	135.0
Voltage/Cycle/Phase	115/60/1
Enclosure	ODP